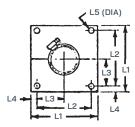


Dual, Fixed

T/L Size	Catalog Number	L1	L2	Approx. Weight
3 1/8"	370-035	3 5/32"	5 1/2"	2 lbs

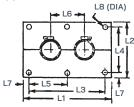
Supports single line at point of entry through wall. One anchor required on each side of wall. Mounting bolts not supplied.



Single Horizontal Anchor

T/L Size	Catalog Number	L1	L2	L3	L4	L5	Approx. Weight
1 5/8"	270-028	6"	4 7/8"	2 7/16"	9/16"	9/16"	2 lbs
3 1/8"	370-028	8"	6 ⁷ /8"	3 7/16"	9/16"	9/16"	4 lbs
4 1/16"	470-028	9"	7 3/4"	3 7/8"	5/8"	9/16"	5 lbs
6 1/8"	670-028	11 3/4"	10 ¹/4"	5 ¹ / ₈ "	3/4"	9/16"	15 lbs
7 3/16"	770-028	16"	13 1/2"	6 3/4"	1 1/4"	3/4"	34 lbs
8 3/16"	870-028	16"	13 1/2"	6 3/4"	1 1/4"	3/4"	32 lbs
9 3/16"	970-028	16"	13 ¹/2"	6 3/4"	1 1/4"	3/4"	29 lbs

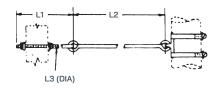
Supports two lines at point of entry through wall. One anchor required on each side of wall. Mounting bolts not supplied.



Dual Horizontal Anchor

T/L Size	Catalog Number	L1	L2	L3	L4	L5	L6	L7	L8	Approx. Weight
1 5/8"	270-029	9 3/4"	6"	8 5/8"	4 7/8"	4 5/16"	3 3/4"	9/16"	9/16"	4 lbs
3 1/8"	370-029	13 1/2"	8"	12 ³ /8"	6 7/8"	6 3/16"	5 1/2"	9/16"	9/16"	7 lbs
4 1/16"	470-029	14 1/2"	9"	13 ¹ / ₄ "	7 3/4"	6 5/8"	6 1/2"	5/8"	9/16"	8 lbs
6 1/8"	670-029	22"	11 ³ / ₄ "	20 1/2"	10 ¹ / ₄ "	10 1/4"	10 ¹ / ₄ "	3/4"	9/16"	30 lbs

Mounts through single hole. Complete with two hose clamps. Used to restrict lateral motion of line while permitting vertical and horizontal movement.



Lateral Braces

T/L Size	Catalog Number	L1	L2	L3	Approx. Weight
3 1/8"	370-038	7 3/4"	38 3/4"	3/8"	2 lbs
4 1/16"	470-038	7 3/4"	38 3/4"	3/8"	3 lbs
6 1/8"	670-038	7 3/4"	38 3/4"	3/8"	2 lbs
7 3/16"	770-038	7 3/4"	38 3/4"	3/8"	4 lbs
8 3/16"	870-038	7 3/4"	38 3/4"	3/8"	4 lbs
9 3/16"	970-038	7 3/4"	38 3/4"	3/8"	4 lbs